


# MASTER OF SCIENCE IN COMPUTER SCIENCE

Fall 2025 Application Guide



# **Table of Contents**

Application at a Glance	3
Application Checklist	3
Important Dates	3
Fall Application	3
Spring Application	3
Eligibility Requirements.	4
Bachelor's Degree	4
GPA	4
Preferred Qualifications	4
Relevant Education	4
Relevant Background	4
Step 1	5
Apply to the Graduate School at The University of Texas at Austin	5
Step 2	6
Pay the Application Fee	6
Step 3	7
Upload Remaining Application Items to Your MyStatus Portal	7
Program Requirements	7
Optional Program Items	8
Office of Graduate Admissions (OGA) Requirements	8
Step 4	9
Send Test Scores	9
Step 5	10
Review Your Status	10
Important Dates	10
Fall Application	10
Spring Application	10
After You Submit	10



# **Application at a Glance**

We're thrilled you are considering applying to one of our master's programs! We have created this printable application guide to help you navigate through what may seem like a daunting process.

# **Application Checklist**

□ Apply to the Graduate School at The University of Texas at Austin.
 □ Pay the Application Fee.
 □ Upload remaining application items on MyStatus portal.
 □ Statement of Purpose
 □ CV/Resume
 □ Letters of Recommendation (optional)
 □ Transcripts
 □ Send Test Scores.

☐ TOEFL/IELTS (if applicable)

☐ GRE (optional)

□ Review Your Status.

## **Important Dates**

#### **Fall Application**

**Application Opens** December 15

Priority Deadline April 1

Final Deadline May 1

**Decision Released** Late-January to

Mid-June

#### **Spring Application**

**Application Opens** June 1

Priority Deadline August 15

Final Deadline September 15

**Decision Released** Late-July to

Mid-December

## Eligibility Requirements.

#### **Bachelor's Degree**

A bachelor's degree from a regionally accredited institution in the United States or a <u>comparable degree</u> from a foreign academic institution.

#### **GPA**

A cumulative GPA of 3.0 or higher.

## **Preferred Qualifications**

#### **Relevant Education**

A bachelor's degree in computer science from a regionally accredited institution in the United States or a comparable degree from a foreign academic institution. Other degrees may be considered (particularly in related fields such as electrical engineering, computer engineering or mathematics) on a case-by-case basis. Applicants who have a degree that is not in computer science or a related field should provide evidence of relevant content knowledge through coursework or work experience. Please detail relevant experience in your CV/resume and statement of purpose.

#### **Relevant Background**

Applicants should have an extensive background in computer science or related sciences. Level of knowledge will be assessed by review of a student's coursework and/or professional experience.

The Admissions Committee recommends that applicants who do not have a bachelor's degree in computer science have prior coursework or experience equivalent to the complete the courses at this link.

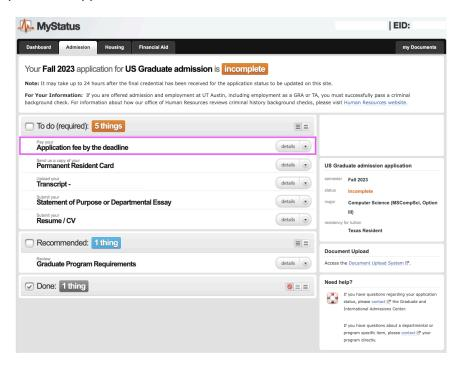
# Apply to the Graduate School at The University of Texas at Austin

Applications are submitted electronically.

- 1. Log into the Graduate School application.
- 2. Click "Start New Application"
- 3. Click "Create Application"
- 4. Click "Open Application"
- 5. Select Fall 2025 in the drop down menu after "What semester are you applying to begin your graduate studies?"
- 6. Select Computer Science Option III from the drop down menu after "Which graduate program are you applying to?"
- 7. Continue on with the application.

## Pay the Application Fee

- Within 2-3 days of the submission of your Graduate School application you will receive access to your MyStatus portal. You will be able to upload applicable required materials to this portal.
- The application fee is required in order to complete your application. Your application fee
  will be paid through your MyStatus portal. The image below demonstrates how your
  MyStatus portal will appear.



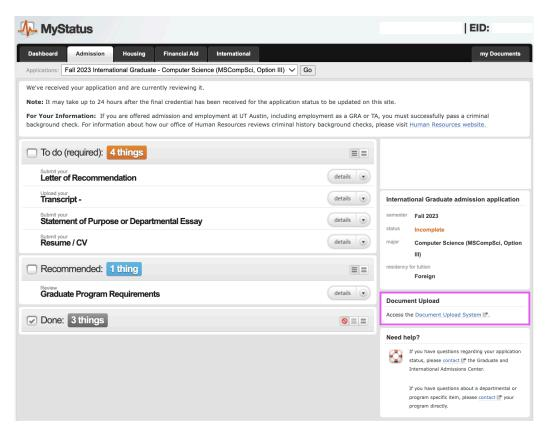
**Applicants to multiple CDSO programs** will be required to complete applications for each but will only have to pay the fee once as long as the applications are for the same semester. Once any additional applications are visible on your MyStatus portal, the application fee should appear as paid.

Applicants admitted to multiple programs must choose and accept admission to one program before enrolling. Although the MyStatus interface allows it, students cannot be enrolled in more than one graduate program at a time. Applicants who accept admission to multiple programs in MyStatus will be automatically enrolled in the first program for which they accepted admission.

## Upload Remaining Application Items to Your MyStatus Portal

After paying the application fee, you will see your version of the following MyStatus portal. Review the instructions below for program and OGA requirements as listed on your portal. Do not email or mail application items. Sending paper copies of documents will significantly delay the processing of your application. **Applications that use past application materials will be marked as incomplete and will not be considered.** 

#### **Program Requirements**



**Statement of Purpose:** In two double-spaced pages, describe the events/experiences that prepared you for this program, your academic and professional interests, your reasons for pursuing graduate study, and your goals related to this program. Use 1-inch margins and 12 pt font. Upload this item through your MyStatus Document Upload System.

**CV/Resume:** Outline your educational and work history, relevant publications, research, and patents. At the end of your CV/Resume, include a brief description of how you meet the

<u>prerequisite courses</u> (e.g. list specific courses with grades achieved or proof of completion). Upload the item through your MyStatus Document Upload System.

If you have previously submitted an application to UT Austin (undergraduate or graduate), the MyStatus interface will use your previous materials to complete your MSCS application. *All materials must have a submit date within the current application cycle*. Even if you've submitted similar program materials for a previous application, be sure to resubmit these materials for this application cycle, as well. Your application must include ALL required application materials for MSCS as listed in this guide. If your MSCS application does not include all required materials with an upload date within this cycle, it will be categorized as incomplete, and will not be considered.

#### **Optional Program Items**

Opting out of submitting optional materials does not adversely impact your application.

**Letters of Recommendation:** You should request and manage your recommendation letters through your MyStatus portal. Recommenders can be supervisors or academic references. Do not exceed three recommendations.

**GRE General Score:** If you feel that it would strengthen your application, you may take the GRE and send official scores. Please see the "Is the GRE required?" and "Is there a certain score needed on the GRE to be admitted?" questions of our FAQ for further information.

#### Office of Graduate Admissions (OGA) Requirements

Items not listed under the Program Requirements section are OGA required items and questions must be <u>directed to OGA</u>. These may include (but are not limited to):

**Transcript(s):** Review the 'Submit Transcripts' section of the Graduate Admission page for <u>instructions</u>. **Note:** The verification of transcripts usually takes 2-3 business days. Sending paper copies of documents will significantly delay the processing of your application.

**An official TOEFL/IELTS score:** Visit <u>How to Apply: International Students</u> for information on exemptions.



## **Send Test Scores**

- 1. An official TOEFL/IELTS score: International applicants must provide a score which must be sent electronically to UT Austin. Departmental codes are not needed and emailed or uploaded scans of results to MyStatus are not accepted. It may take up to 4-6 weeks for your scores to be received. Plan accordingly to ensure your results are in the university system no later than our final deadline. Visit How to Apply: International Students for information on exemptions and how to submit scores.
- 2. **GRE General Score (optional):** <u>Send official scores</u> through ETS using UT Austin's code 6882. There is no departmental code and we do not accept self-reported (emailed or uploaded) scores.

### **Review Your Status**

Visit your MyStatus portal to confirm that you do not have any items remaining on the "To Do (required)" section of your MyStatus portal. While items may be processed by OGA after the deadline, your application will not be considered for review if your application status shows incomplete by the final deadline. It is solely the responsibility of the applicant to ensure that all required documentation is provided within the application cycle. This includes a new Resume and Statement of Purpose if you have ever applied to UT Austin before.

If you see an item listed on your MyStatus portal as required that is not on the Program Requirements list, refer to this <u>site</u> and then <u>contact</u> OGA with your UT EID immediately.

## **Important Dates**

Fall Application		<b>Spring Application</b>	
<b>Application Opens</b>	December 15	<b>Application Opens</b>	June 1
Priority Deadline	April 1	Priority Deadline	August 15
Final Deadline	May 1	Final Deadline	September 15
Decisions Released	Late-January to Mid-June	Decisions Released	Late-July to Mid-December

Applying is a multi-step process. To ensure all items are turned in by the deadline, **applicants** must complete the Graduate School portion of their application at least one week prior to the deadlines above. Applications not completed by the final deadline will not be considered. Emailing individuals outside of our office, such as Deans or department chairs, will not result in the reinstatement of your application and will delay the processing time of your and other applications.

## **After You Submit**

Generally, the earlier you apply, the sooner you will receive an admission decision. However, the admissions process is not linear and the priority deadline is in place to provide applicants with additional time to complete their application by the final deadline—especially in the case that an issue arises (for example, a transcript is declined or test scores are taking longer to arrive) with

your application items. For this reason, you may not hear back until the very end of the dates listed above but rest assured this will allow you enough time to enroll if admitted.